NEW! MARY KAY CHROMAFUSION COLOR PRODUCTS

EYE SHADOW, CHEEK, COUNTOUR HIGHLIGHTER & PRO PALETTE





MARY KAY

NEUTRAL MATTES

- Step 1: Use Sand Castle as the base shade on the entire eyelid.
- Step 2: Define lower lashline with Cinnabar.
- Step 3: Apply Espresso on the outer corner of the eye in a "V" shape.
- Sept 4: Add MK Deep Brown eye liner, and finish with mascara.
- Step 5: Sweep Hot Coral blush onto cheeks.
- Step 6: Apply gel semi-matte lipstick in **Crushed Berry**.

To take this look from day to night, line top and bottom lashlines with **Onyx**.

MK@/MARY KAY@/02018NRR/KKYINC.ALLRGHTS RESERVED WN783000 11/18 PRINTEDINU.S.A.

STAND/RDEVE APPLICATION


The Company, gasts all Mary Hay Independent Beauty Constants a link edices on deficit of his page in connection with their Mary Kay businesses in pint form only. This page should not be altered from the regional room on incorporated into other metables



STUND/RDEVE APRUCATION

The Company gasts all Mary Key Independent Beauty Consultants a link edices entro duplicate this page in connection with their Mary Key businesses in phil form only. This page should not be alterestiments of give international the materials

MK@/MARV KAV@/02018MRYKKYINC.ALLRIGHTS RESERVED WN783000 11/18 PRINTEDINU.S.A.



PURPLES & PLUMS

Step 1: Use **Sunlit Rose** as the base shade from lashline to brow bone. Step 2: Add **Merlot** in the crease and in the outer "V" of the eye.. Step 3: Apply MK **Deep Brown** eyeliner to top and bottom lashlines. Sept 4: Layer **Sweet Plum** on top of eyeliner, and finish with mascara. Step 5: Sweep **Desert Rose** blush onto cheeks. Step 6: Apply gel semi-matte lipstick in **Berry Couture**.

To lighten this look, apply Soft Heather in place of Merlot.

STIND/RDEVE APPLICATION

MK@/MARY KAY@/02018MRR/KX/INC.ALLRCHTS RESERVED WN783909 11/18 PRINTEDINU.S.A

The Company grants all Mary Key Independent Beauty Consultants a link edic area to depic at this page in connection with their Mary Key between pint form only. This page should not be altered from norincorporate all not water in the materials



PINKS & MAUVES


Step 1: Use **Rose Gold** as the base shade on the entire eyelid. Step 2: Apply **Dusty Rose** to the crease and lower lashline. Step 3: Highlight inner corner of eye and brow bone with **Blossom**. Sept 4: Add MK **Deep Brown** eye liner, and finish with mascara. Step 5: Sweep **Rosy Nude** blush onto cheeks. Step 6: Apply gel semi-matte lipstick in **Rosewood**.

To take this look from day to night, add **Golden Mauve** to the crease and lower lashline.

STIND/RDEVE/APRICATION

MK@/MARY KAY@/02018N&R/KAYINCALLRENTS RESERVED WN783909 11/18 PRINTEDINU.S.A.

The Company gents all hery Key Independent Bawely Constants a link discussion diplication is page in connection with their May Key businesses in print form only. The page should not be alweddrow to diplication non-incorporated into other materials.



WARM METALS

- Step 1: Apply Gold Status as the base shade from lashline to brow bone.
- Step 2: Accent the center of the eyelid with Shiny Penny, Also bring down to lower lashline.
- Step 3: Use Burnished Bronze to create dimension by applying to the outer corner in a "V" shape.
- Sept 4: Add MK Deep Brown eye liner to top lashline, and finish with mascara.
- Step 5: Sweep Wineberry blush onto cheeks.
- Step 6: Apply gel semi-matte lipstick in Scarlet Red.

For less shimmery version, apply Mahogany in place of Burnished Bronze.

STANDARDEVE APPLICATION

MK0/MARY KAY0/92018MRYKMINGALLRICHTE RESERVED WN783009 11/38 PRINTEDINU.S.A.


The Company gains al Mary Hay Independent Beauty Consultants a link edice zero duplicate this page in connection with their Mary Kay beckesses in pint form only. This page should not be altered from nonincorporated into other materials



STIND/RDEVE APRICATION

MK@/MARY KAY@/02018MR/KXYINCALLRCHTS RESERVED WN783909 11/18 PRINTEDINU.S.A.

The Company gasts all Mary Key Independent Beauty Consultants a link edicate this page in connection with their Mary Key businesses in print form only. This page should not be altered from norm company edition of the materials



BERRIES & GOLD


Step 1: Use Sand Castle as the base shade on the eyelid. Step 2: Apply Candlelight to the center of the eyelid. Step 3: Accent outer corner of eyelid with Merlot.. Sept 4: Blend shades together to smooth out any hard lines. Step 5: Add MK Deep Brown eye liner to top and bottom lashlines, and finish with mascara. Step 6: Sweep Rosy Nude blush onto cheeks. Step 7: Apply gel semi-matte lipstick in Crushed Berry.

To take this look from day to night, line top and bottom lashlines with **Onyx**.

MK@/MARY KAY@/02018NRR/KMINC.ALLRCHTS RESERVED WN783009 11/18 PRINTEDINU.S.A.

STANDARDEVE APPLICATION


The Concerns grants all Mary Hay Independent Beauty Constants a link edicates to depict this page in connection with their Mary Kay businesses in print form only. This page should not be altered from hori incorporated into the materials



STAND/RDEVE APPLICATION

MK@/MARY KAY@/02018MRR/KKYINC.ALLRCHTS RESERVED WN783909 11/18 PRINTEDINU.S.A.

The Company gains all Mary Key Independent Beauty Consultants a link edicates to diplocate this page in connection with their Key Key becknesses in print form only. This page should not be altered from the digital form nonincorporated into other materials



PINKS & NEUTRALS

- Step 1: Use Cashmere Haze as the base shade on the eyelid.
- Step 2: Apply Golden Mauve in the crease.
- Step 3: Highlight inner corner of eye with Blossom.
- Sept 4: Add MK Black eye liner onto top lashline, and finish with mascara.
- Step 5: Sweep Hint of Pink blush onto cheeks.
- Step 6: Apply gel semi-matte lipstick in **Rosewood**.

To add more definition, smudge Merlot along top and bottom lashlines.

MK@/MARY KAY@/02018MRYKK/INCALLRCHTS RESERVED WN783909 11/18 PRINTEDINU.S.A.

STANDARDEVE APPLICATION

The Company gants all Mary Key Independent Beauty Consultants a link edicersorio duplication is page in connection with their Mary Key backesses in pint form only. This page should not be altered from nonincorporated into other materials



- Step 1: Use Candlelight as the base shade on the eyelid.
- Step 2: Apply Hot Fudge in the crease.
- Step 3: Add Frozen Iris in a "V" shape in the outer corner on top of Hot Fudge.
- Sept 4: Add MK Deep Brown eye liner to top lashline, and finish with mascara.
- Step 5: Sweep Darling Pink blush onto cheeks.
- Step 6: Apply gel semi-matte lipstick in Apple Berry.

For a less shimmery version, apply **Biscotti** in place of **Candlelight**.

STIND/RDEVE APPLICATION

MK@/MARY KAY@/02018MRYKMING.ALLRIGHTS RESERVED WN783909 11/18 PRINTEDINU.S.A.

The Company gasts all Mary Key Independent Beauty Consultants a link edicense to diplot ethic page in connection with their Mary Key backnesses in pint form only. This page should not be already from nor incorporated into other materials